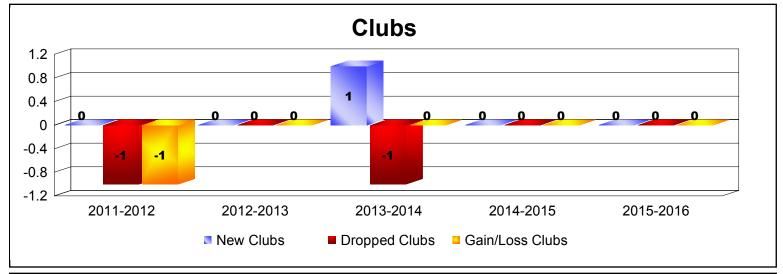
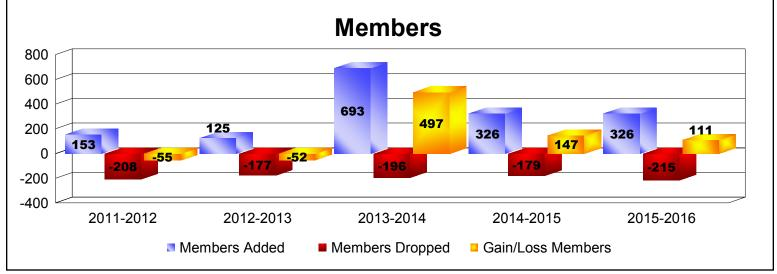
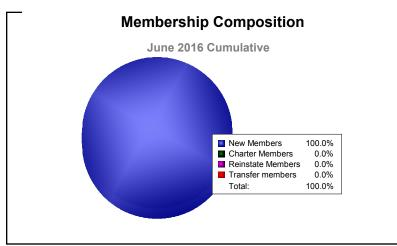
District 334 E

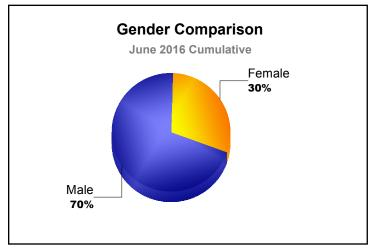
As of June 2016 Cumulative

Year	New Clubs	Dropped Clubs	Gain/ Loss Clubs	New Members	Charter Members	Reinstate Members	Transfer Members	Total Member Added	Total Members Dropped	Gain/ Loss Members
2011-2012	0	-1	-1	151	0	1	1	153	-208	-55
2012-2013	0	0	0	123	0	2	0	125	-177	-52
2013-2014	1	-1	0	660	26	7	0	693	-196	497
2014-2015	0	0	0	304	16	5	1	326	-179	147
2015-2016	0	0	0	326	0	0	0	326	-215	111
Average	0	0	0	313	8	3	0	325	-195	130









MBR0065 Page 1 of 1 9/15/2016 10:43:50AM